
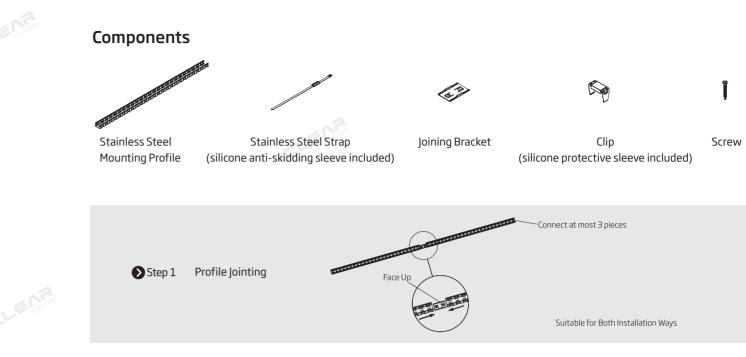
F2010 Stainless Steel Profile



It's engineered for the safe and quick installation of F2010 Explosion Proof LED Strip. The design is smart enough to fix LED strip tightly, preventing it from falling off the mounting profile when vibration occurs. Accessories are available on demand for either screw mounting or strap mounting based on the site condition. The main structure, made of 316L stainless steel, makes it resistant to corrosion, suitable for environments where hazardous gas or dust exists and industrial workplaces.

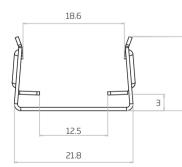
Please refer to the applicable installation ways.



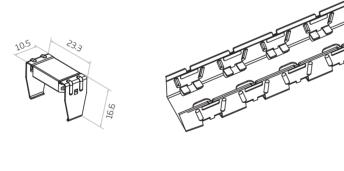
Installation Way ① Screw Mounting

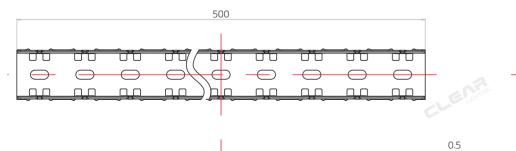
Test Object	No.	Experiment Item	Standard
Metal Parts	1	Weather Resistance-Salt Spray	IEC 68-2-11
Mounting profile	2	Clamping force	CLEAR-defined
		61	

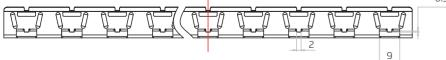
Dimension: mm



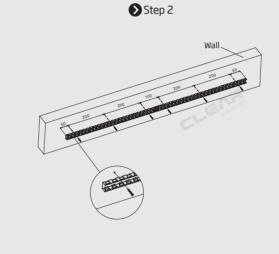
Tolerance: ±0.2mm





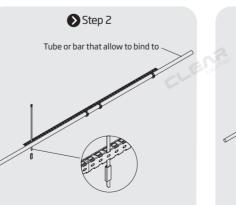


Item Code	Standard Length	Slotted Hole	
F2010-S/PL-500MM-SSL	500mm/19.68in	4*10mm/0.16*0.39in	



Mark the mounting positions and tighten screws.

Installation Way 2 Strap Mounting



Thread the strap through the mounting profile and then cover it with silicone anti-skidding sleeve. Be attention to the direction when strapping.

care the damage to the profile.

